



• Model: DE550D5

Powered by DEUTZ





Generator Specification

Service	PRP(1)	ESP(2)
Power (kVA)	500	550
Power (kW)	400	440
Rated speed (r.p.m)	150	0
Standard voltage (V)	400/2	30V
Rated at power factor(cos phi)	0.8	





AGG Power gensets are compliant with ISO 9001 and CE standard, which include the following directives:

- · 2006/42/EC Machinery safety.
- · 2006/95/EC Low voltage
- EN 60204-1: 2006+A1: 2009, EN ISO 12100: 2010, EN ISO 13849-1: 2008, EN 12601 : 2010

(1) PRP (Prime Power):

According to ISO8528-1, prime power is the maximum power available during a variable power sequence, which may be run for an unlimited number of hours per year, between stated maintenance intervals. The permissible average power output during at 24 hours period shall not exceed 80% of the prime power. 10% overload available for governing purposes only.

(2) ESP (Standby Power):

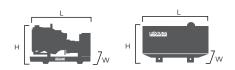
According to ISO 8528-1, It is defined as the maximum power available, under the agreed operating conditions, for which the generating set is capable of delivering for up to 500 hours of operation per year (of which no more than 300 hours for continuative use) with the maintenance intervals and procedures being carried out as prescribed by the manufacturers. No overload capability is available.

Powers	ES	P	PRF)	Standby
Voltage (V)	KVA	KW	KVA	KW	Amps
415/240	550	440	500	400	765.2
400/230	550	440	500	400	793.9
380/220	550	440	500	400	835.7

Performan	ce Data		
Model		DE550D5	
Er	igine brand	Deutz	
En	igine model	BF8M1015CP-LA G2	
Spee	d control type	ECU	
Phase		3	
Control system		Digital	
Starter motor voltage		12/24V	
Frequency		50HZ	
Engin	e speed (RPM)	1500	
	100% standby power	-	
Fuel	100% prime power	-	
Consumption (L/H)	75% prime power	-	
	50% prime power	-	

Standard reference Conditions

Note: Standard reference condition $25^{\circ}C[77^{\circ}F]$ air inlet temp, 100m(328ft) A.S.L 30%relative humidity. Fuel consumption dat with diesel fuel with specific gravity of 0.85 and conforming to BS 2869: 1998, Class A2



Dimension and Weight			
Dimension	Open	Silent	
Length (L)	2945mm	4362mm	
Width (W)	1295mm	1700mm	
Height (H)	2145mm	2515mm	
Net Weight	3199 KG	4840 KG	
Fuel Tank (L)	1000 L	700 L	

Note: This parameters allows for some acceptable deviations.







■ Engine Specification: BF8M1015CP-LA G2

8
V-from 90° angle
4 stroke
One-cylinder-one-head
15.874 L
132 mm
145 mm
16.5:1
24.6bar
600 ℃
215 ℃
2400kg/h

Cooling system	
Water-pump flow	347 L/min
Water-pump pressure	1.25bar
Coolant capacity(engine)	21L
Heat carry off by coolant	237KW
In&outlet coolant size	70mm
Max.allowable operating temperatu	ıre 103 ℃
Fan	Exhaust type
Fan connection	Gear drive+coupler
Fan diameter	980mm
Air volume of fan	4.6m³/s
Fan power consumption	≤ 14.1KW
Fan transmission ratio	0.96

Engine Data	
Dry weight	1060 kg
No. of flywheel teeth	167
Engine support	Rigid
Battery voltage	24V
Starter rated power	9 KW
Generator capacity	55A

Fuel system	
Cylinder ignition sequence	1-6-3-5-2-4
Idle speed	600±50 rpm
Low-pressure pump oil	
load capacity	190L/h
Fuel filter element type	Disposable filter
No. of the fuel filter element	2

Lubrication system	
Min. oil pressure at 1500rpm	
(oil temperature 90 °C)	≥ 3bar
Min. oil pressure at 600rpm	
(oil temperature 90 °C)	≥ 1bar
Oil pan	Flywheel side
Oil pan inclination	22.5°
On pair inclination	

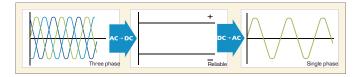
Cold starting systems	
Lowest ambient temperature of	
cold starting without assistant	
(standard configuration) -17 ℃	
Lowest ambient temperature of cold	
starting with flame preheat plug	-32 ℃



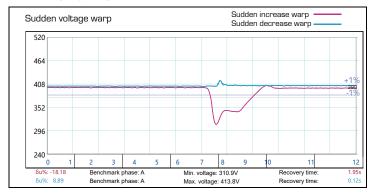


Alternator Specification

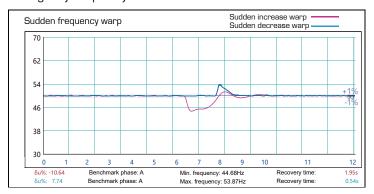
Alternator		
Number of phase	3	
Power factor (Cos Phi)	0.8	
Poles	4	
Winding Connections (standard)	Star-serie	
Terminals	12	
Insulation type	H class	
Winding Pitch	2/3	
IP rating	IP23	
Excitation system	Self-excited	
Bearing	Single bearing	
Coating Va	Vacuum impregnation	
Voltage regulator	A.V.R	
Couping	Flexible disc	



Emergency voltage curve



Emergency frequency curve



Options

Engine	Alternator	Generator Sets	Fuel System
 Water Jacket Pre-heater Fuel heater 	 Winding Temp measuring Instrument Alternator Pre-heater PMG Anti-damp and anti-corrosion treatment Anti-condensation heater Winding and bearing RTD 	 Tools with the machine Extended range fuel tank Bunded fuel tank 	 Low fuel level alarm Automatic fuel feeding system Fuel T-valves
Canopy	Lub oil system	Cooling System	Control Panel
Rental type CanopyTrailer	Oil Pre-heaterOil temp sensor	Front heat protection	 Remote control panel ATS Synchronizing controller Adjustable earth leakage relay





Control Panel

Configuration

- Emergency stop button
- · Protection MCB
- · Battery charger
- · Integrated aviation plug
- ATS connection
- · Digital control module

Features

- 3 phase generator set monitoring
- Support of engines equipped with electronic control unit:
- Comprehensive diagnostic message
- Automatic or manual start/stop of the gensets
- Push buttons for simple control, lamp test
- Graphic back-lit LCD display
- Parameters adjustable via keyboard or PC
- Mains measurements (50HZ/60HZ)
- Generator measurements (50HZ/60HZ)
- Comprehensive shutdown or warning on fault condition
- 3 phase Generator protections
 - Over-/under voltage
 - -Over-/under frequency
 - -Current/voltage asymmetry
 - -Over current/overload
- 3 phase AMF function
 - Over-/under frequency
 - Over-/under voltage
 - Voltage asymmetry
- Configurable analog inputs
- Battery voltage, engine speed (pick-up) measurement
- Configurable programmable binary inputs and outputs
- Warm-up and cooling functions
- Generator C.B. and Mains C.B. control with feedback and return timer
- RS232 interface
- Modem communication support
- Hours counter
- Sealed to Ip65
- Event log

Benefits

- · Less wiring and components
- Integrated solution
- · Less engineering and programming
- · User friendly set-up and button layout
- Module can be configured to suit individual applications
- PC software for simplified configuration
- · Wide range of communication capabilities

Operation conditions

- Operation temp: -20 °C to + 70 °C
- Storage temp: -30 °C to + 80 °C
- Operating humidity: 95% w/o condensation
- Vibration: 5-25Hz, ±1.6mm
 - 5-100Hz, a=4q
- Shocks: a= 500m/s²

Options

- Ethernet interface (Remote monitoring and control)
- GSM modem/wireless internet (Remote monitoring and control)
- RS232-RS485 Dual port interface
- Synchronizing control panel
- Distribution board with sockets kit and power busbar
- Battery trickle charge ammeter
- Earth leakage protection
- Earth fault protection
- Low fuel level alarm
- Low fuel level shutdown
- · High fuel level alarm
- Fuel transfer system control
- Low coolant level shutdown
- High lube oil temp shutdown
- Overload via alarm switch on breaker
- Engine coolant heater controls
- Control panel heater
- · Speed adjust switch
- Oil temp displayed on LCD screen
- · Additional 8 inputs and outputs



United Kingdom | Australia | China | Chile | Germany Hongkong | Indonesia | Malaysia | Russia | Singapore South Africa | Thailand | Vietnam

info@leistung-energie.com | www.leistung-energie.com

Unit 1804, South Bank Tower, 55 Upper Ground, London, United Kingdom SE1 9EY

All information in the document is substantially correct a the time of printing but may be subsequently altered by the company.

Distributed	h١
DISH IDULEU	υV