



• Model: C1250D5

Powered by CUMMINS





Generator Specification

Service	PRP(1)	ESP ₍₂₎
Power (kVA)	1125	1250
Power (kW)	900	1000
Rated speed (r.p.m)	15	00
Standard voltage (V)	400/	230 V
Rated at power factor(cos phi) 0	.8





AGG Power gensets are compliant with ISO 9001 and CE standard, which include the following directives:

- · 2006/42/EC Machinery safety.
- · 2006/95/EC Low voltage
- EN 60204-1: 2006+A1: 2009, EN ISO 12100: 2010, EN ISO 13849-1: 2008, EN 12601 : 2010

(1) PRP (Prime Power):

According to ISO8528-1, prime power is the maximum power available during a variable power sequence, which may be run for an unlimited number of hours per year, between stated maintenance intervals. The permissible average power output during at 24 hours period shall not exceed 80% of the prime power. 10% overload available for governing purposes only.

(2) ESP (Standby Power):

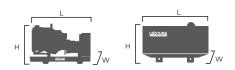
According to ISO 8528-1, It is defined as the maximum power available, under the agreed operating conditions, for which the generating set is capable of delivering for up to 500 hours of operation per year (of which no more than 300 hours for continuative use) with the maintenance intervals and procedures being carried out as prescribed by the manufacturers. No overload capability is available.

Powers	ES	P	PRE	•	Standby
Voltage (V)	KVA	KW	KVA	KW	Amps
415/240	1250	1000	1125	900	1739.1
400/230	1250	1000	1125	900	1804.3
380/220	1250	1000	1125	900	1899.2

Performan	ce Data	
	Model	C1250D5
Er	igine brand	Cummins
En	igine model	KTA38G9
Spee	d control type	Electronic
	Phase	3
Control system		Digital
Starter motor voltage		24 V
Frequency		50 HZ
Engine speed (RPM)		1500
	100% standby power	256
Fuel	100% prime power	232
Consumption	75% prime power	174
(L/H)	50% prime power	116

Standard reference Conditions

Note: Standard reference condition $25^{\circ}C[77^{\circ}F]$ air inlet temp, 100m(328ft) A.S.L 30%relative humidity. Fuel consumption dat with diesel fuel with specific gravity of 0.85 and conforming to BS 2869: 1998, Class A2



Dimension and Weight		
Dimension	Open	Silent
Length (L)	4340mm	6058mm
Width (W)	2030mm	2438mm
Height (H)	2165mm	2591mm
Net Weight	7450 KG	/
Fuel Tank (L)	/	/



■ Engine Specification: KTA38G9

Basic technical data	
No. of cylinders	12
Cylinder arrangement	60° Vee
Cycle	4 stroke
Induction system	Turbocharger & Aftercooled
Compression ratio	13.9:1
Bore	159mm
Stroke	159mm
Displacement	37.8 L
Engine idle speed	725-775 RPM

Cooling system	
Coolant capacity-engine	124 L
Maximum coolant friction	
head external to engine:	
-1800 rpm	/
-1500 rpm	48 kPA
Maximum static head of coolant	
above engine crank centerline	18.3m
Standard Thermostat	
(Modulating) Range	82 - 93 ℃
Minimum Pressure Cap	69 kPA
Maximum Top Tank Temperature	
for Standby / Prime Power	/

Fuel system	
Injection system	Cummins PT
Governor type	Electronic
Maximum restriction at lift pump	428 L/H
Maximum fuel inlet temperature	70 ℃
Maximum reture flow	
(1500/1800rpm)	165mm Hg

Air intake system	
Maximum intake air restriction	
with heavy duty air cleaner:	
-Dirty element	25 in H₂O
-Clean element	15 in H₂O

Lubrication system		
Engine oil pressure for engine		
protection devices:		
— Idle speed (Minimum)	138 kPA	
— Governed speed (Maximum)	310-448 kPA	
Maximum oil temperature	121 ℃	
Oil Capacity with OP6023 Oil P	an:	
Low - High	114-87 L	

Electrical system	
Cranking motor (Heavy duty,	
positive engagement	24 V
Battery charging system,	
negative ground	35 ampere
Maximum allowable resistance	
of cranking circuit	0.002 ohm
Minimum recommended battery	
capacity - cold soak	1800 CCA

General installation	Prime power
Gross engine power output	1089 kWm
Piston speed	7.9 m/s
Friction horsepower	86 kWm
Intake air flow	1309 l/sec
Exhaust gas flow	3540 l/sec
Exhaust gas temperature	529 ℃
Radiated heat to ambient	154 kWm
Heat rejection to Exhaust	652 kWm



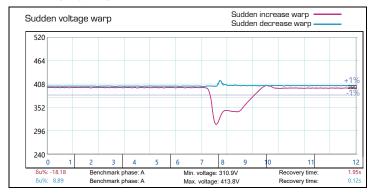


Alternator Specification

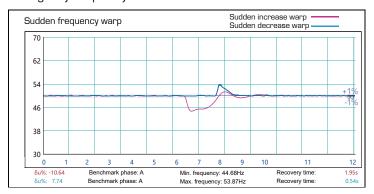
Alternator	
Number of phase	3
Power factor (Cos Phi)	0.8
Poles	4
Winding Connections (standard)	Star-serie
Terminals	12
Insulation type	H class
Winding Pitch	2/3
IP rating	IP23
Excitation system	Self-excited
Bearing	Single bearing
Coating Va	acuum impregnation
Voltage regulator	A.V.R
Couping	Flexible disc



Emergency voltage curve



Emergency frequency curve



Options

Engine	Alternator	Generator Sets	Fuel System
 Water Jacket Pre-heater Fuel heater 	 Winding Temp measuring Instrument Alternator Pre-heater PMG Anti-damp and anti-corrosion treatment Anti-condensation heater Winding and bearing RTD 	 Tools with the machine Extended range fuel tank Bunded fuel tank 	 Low fuel level alarm Automatic fuel feeding system Fuel T-valves
Canopy	Lub oil system	Cooling System	Control Panel
Rental type CanopyTrailer	Oil Pre-heaterOil temp sensor	Front heat protection	 Remote control panel ATS Synchronizing controller Adjustable earth leakage relay





Control Panel

Configuration

- Emergency stop button
- · Protection MCB
- · Battery charger
- · Integrated aviation plug
- ATS connection
- · Digital control module

Features

- 3 phase generator set monitoring
- Support of engines equipped with electronic control unit:
- Comprehensive diagnostic message
- Automatic or manual start/stop of the gensets
- Push buttons for simple control, lamp test
- Graphic back-lit LCD display
- Parameters adjustable via keyboard or PC
- Mains measurements (50HZ/60HZ)
- Generator measurements (50HZ/60HZ)
- Comprehensive shutdown or warning on fault condition
- 3 phase Generator protections
 - Over-/under voltage
 - -Over-/under frequency
 - -Current/voltage asymmetry
 - -Over current/overload
- 3 phase AMF function
 - Over-/under frequency
 - Over-/under voltage
 - Voltage asymmetry
- Configurable analog inputs
- Battery voltage, engine speed (pick-up) measurement
- Configurable programmable binary inputs and outputs
- Warm-up and cooling functions
- Generator C.B. and Mains C.B. control with feedback and return timer
- RS232 interface
- Modem communication support
- Hours counter
- Sealed to Ip65
- Event log

Benefits

- · Less wiring and components
- Integrated solution
- · Less engineering and programming
- · User friendly set-up and button layout
- Module can be configured to suit individual applications
- PC software for simplified configuration
- · Wide range of communication capabilities

Operation conditions

- Operation temp: -20 °C to + 70 °C
- Storage temp: -30 °C to + 80 °C
- Operating humidity: 95% w/o condensation
- Vibration: 5-25Hz, ±1.6mm
 - 5-100Hz, a=4q
- Shocks: a= 500m/s²

Options

- Ethernet interface (Remote monitoring and control)
- GSM modem/wireless internet (Remote monitoring and control)
- RS232-RS485 Dual port interface
- Synchronizing control panel
- Distribution board with sockets kit and power busbar
- Battery trickle charge ammeter
- Earth leakage protection
- Earth fault protection
- Low fuel level alarm
- Low fuel level shutdown
- · High fuel level alarm
- Fuel transfer system control
- Low coolant level shutdown
- High lube oil temp shutdown
- Overload via alarm switch on breaker
- Engine coolant heater controls
- Control panel heater
- · Speed adjust switch
- Oil temp displayed on LCD screen
- · Additional 8 inputs and outputs



United Kingdom | Australia | China | Chile | Germany Hongkong | Indonesia | Malaysia | Russia | Singapore South Africa | Thailand | Vietnam

info@leistung-energie.com | www.leistung-energie.com

Unit 1804, South Bank Tower, 55 Upper Ground, London, United Kingdom SE1 9EY

All information in the document is substantially correct a the time of printing but may be subsequently altered by the company.

Distributed	h١
DISH IDULEU	υV