



• Model: C3880

Powered by CUMMINS





■ Generator Specification

Service F	PRP(1)	ESP ₍₂₎
Power (kVA)	350	388
Power (kW)	280	310
Rated speed (r.p.m)	1500)
Standard voltage (V)	400/23	0 V
Rated at power factor(cos phi)	0.8	





AGG Power gensets are compliant with ISO 9001 and CE standard, which include the following directives:

- · 2006/42/EC Machinery safety.
- · 2006/95/EC Low voltage
- EN 60204-1: 2006+A1: 2009, EN ISO 12100: 2010, EN ISO 13849-1: 2008, EN 12601 : 2010

(1) PRP (Prime Power):

According to ISO8528-1, prime power is the maximum power available during a variable power sequence, which may be run for an unlimited number of hours per year, between stated maintenance intervals. The permissible average power output during at 24 hours period shall not exceed 80% of the prime power. 10% overload available for governing purposes only.

(2) ESP (Standby Power):

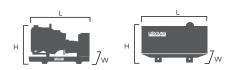
According to ISO 8528-1, It is defined as the maximum power available, under the agreed operating conditions, for which the generating set is capable of delivering for up to 500 hours of operation per year (of which no more than 300 hours for continuative use) with the maintenance intervals and procedures being carried out as prescribed by the manufacturers. No overload capability is available.

Powers	ES	P	PRI	Þ	Standby
Voltage (V)	KVA	KW	KVA	KW	Amps
415/240	388	310	350	280	539.8
400/230	388	310	350	280	560.0
380/220	388	310	350	280	589.5

Performan	ce Data	
	Model	C388D5
En	igine brand	Cummins
En	igine model	NTA855G2A
Spee	d control type	Electronic
	Phase	3
Cor	ntrol system	Digital
Starte	r motor voltage	24 V
Frequency		50 HZ
Engine speed (RPM)		1500
	100% standby power	79.5
Fuel	100% prime power	71.9
Consumption	75% prime power	54.9
(L/H) 	50% prime power	38.9

Standard reference Conditions

Note: Standard reference condition $25^{\circ}C[77^{\circ}F]$ air inlet temp, 100m(328ft) A.S.L 30%relative humidity. Fuel consumption dat with diesel fuel with specific gravity of 0.85 and conforming to BS 2869: 1998, Class A2



Dimension and Weight		
Dimension	Open	Silent
Length (L)	3000mm	4365mm
Width (W)	1150mm	1450mm
Height (H)	1940mm	2255mm
Net Weight	2855KG	4350 KG
Fuel Tank (L)	610 L	650 L



■ Engine Specification: NTA855G2A

Basic technical data	
No. of cylinders	6
Cylinder arrangement	In-line
Cycle	4 stroke
Induction system	Turbocharger & Aftercooled
Compression ratio	14.0:1
Bore	140mm
Stroke	152mm
Displacement	14L
Engine idle speed	575-650 RPM
Approximate engine weght	1300kg

Cooling system	
Coolant capacity-engine	20.8 L
Maximum coolant friction	
head external to engine:	
-1800 rpm	/
-1500 rpm	41 kPA
Maximum static head of coolant	
above engine crank centerline	14m
Standard Thermostat	
(Modulating) Range	82 - 94 ℃
Minimum Pressure Cap	103 kPA
Maximum Top Tank Temperature	
for Standby / Prime Power	104 / 100 ℃

Fuel system	
Injection system	Cummins PT
Governor type	Electronic
Maximum restriction at lift pump	/
Maximum fuel inlet temperature	71 ℃
Total drain flow	
(constant for all loads)	/

Air intake system	
Maximum intake air restriction	
with heavy duty air cleaner:	
-Dirty element	6.22 kPA
-Clean element	3.74 kPA

Lubrication system		
Engine oil pressure for engine		
protection devices:		
— Idle speed (Minimum)	103 kPA	
— Governed speed (Maximum)	241-345 kPA	
Maximum oil temperature	121℃	
Minimum required lube system		
capacity - sump plus filters	38.6 L	

Electrical system	
Cranking motor (Heavy duty,	
positive engagement	24 V
Battery charging system,	
negative ground	35 ampere
Maximum allowable resistance	
of cranking circuit	0.002 ohm
Minimum recommended battery	
capacity- cold soak	900 CCA

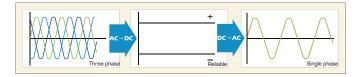
General installation	Prime power
Gross engine power output	343 kW
Piston speed	7.62 m/s
Friction horsepower	22 kW
Engine water flow to engine	5 l/min
Intake air flow	401 l/sec
Exhaust gas flow	1095 l/sec
Exhaust gas temperature	558 ℃
Radiated heat to ambient	214 kW
Heat rejection to coolant	257 kW
Heat rejection to fuel	/



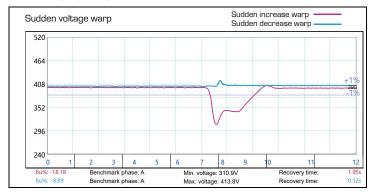


Alternator Specification

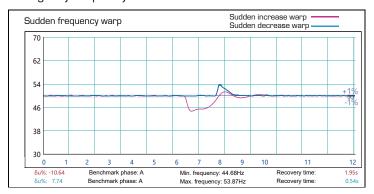
Alternator	
Number of phase	3
Power factor (Cos Phi)	0.8
Poles	4
Winding Connections (standard)	Star-serie
Terminals	12
Insulation type	H class
Winding Pitch	2/3
IP rating	IP23
Excitation system	Self-excited
Bearing	Single bearing
Coating Va	acuum impregnation
Voltage regulator	A.V.R
Couping	Flexible disc



Emergency voltage curve



Emergency frequency curve



Options

Engine	Alternator	Generator Sets	Fuel System
 Water Jacket Pre-heater Fuel heater 	 Winding Temp measuring Instrument Alternator Pre-heater PMG Anti-damp and anti-corrosion treatment Anti-condensation heater Winding and bearing RTD 	 Tools with the machine Extended range fuel tank Bunded fuel tank 	 Low fuel level alarm Automatic fuel feeding system Fuel T-valves
Canopy	Lub oil system	Cooling System	Control Panel
Rental type CanopyTrailer	Oil Pre-heaterOil temp sensor	Front heat protection	 Remote control panel ATS Synchronizing controller Adjustable earth leakage relay





Control Panel

Configuration

- Emergency stop button
- · Protection MCB
- · Battery charger
- · Integrated aviation plug
- ATS connection
- · Digital control module

Features

- 3 phase generator set monitoring
- Support of engines equipped with electronic control unit:
- Comprehensive diagnostic message
- Automatic or manual start/stop of the gensets
- Push buttons for simple control, lamp test
- Graphic back-lit LCD display
- Parameters adjustable via keyboard or PC
- Mains measurements (50HZ/60HZ)
- Generator measurements (50HZ/60HZ)
- Comprehensive shutdown or warning on fault condition
- 3 phase Generator protections
 - Over-/under voltage
 - -Over-/under frequency
 - -Current/voltage asymmetry
 - -Over current/overload
- 3 phase AMF function
 - Over-/under frequency
 - Over-/under voltage
 - Voltage asymmetry
- Configurable analog inputs
- Battery voltage, engine speed (pick-up) measurement
- Configurable programmable binary inputs and outputs
- Warm-up and cooling functions
- Generator C.B. and Mains C.B. control with feedback and return timer
- RS232 interface
- Modem communication support
- Hours counter
- Sealed to Ip65
- Event log

Benefits

- · Less wiring and components
- Integrated solution
- · Less engineering and programming
- · User friendly set-up and button layout
- Module can be configured to suit individual applications
- PC software for simplified configuration
- · Wide range of communication capabilities

Operation conditions

- Operation temp: -20 °C to + 70 °C
- Storage temp: -30 °C to + 80 °C
- Operating humidity: 95% w/o condensation
- Vibration: 5-25Hz, ±1.6mm
 - 5-100Hz, a=4q
- Shocks: a= 500m/s²

Options

- Ethernet interface (Remote monitoring and control)
- GSM modem/wireless internet (Remote monitoring and control)
- RS232-RS485 Dual port interface
- Synchronizing control panel
- Distribution board with sockets kit and power busbar
- Battery trickle charge ammeter
- Earth leakage protection
- Earth fault protection
- Low fuel level alarm
- Low fuel level shutdown
- · High fuel level alarm
- Fuel transfer system control
- Low coolant level shutdown
- High lube oil temp shutdown
- Overload via alarm switch on breaker
- Engine coolant heater controls
- Control panel heater
- · Speed adjust switch
- Oil temp displayed on LCD screen
- · Additional 8 inputs and outputs



United Kingdom | Australia | China | Chile | Germany Hongkong | Indonesia | Malaysia | Russia | Singapore South Africa | Thailand | Vietnam

info@leistung-energie.com | www.leistung-energie.com

Unit 1804, South Bank Tower, 55 Upper Ground, London, United Kingdom SE1 9EY

All information in the document is substantially correct a the time of printing but may be subsequently altered by the company.

Distributed	h١
DISH IDULEU	υV