



# • Model: C275D5N

## **Powered by CUMMINS**





## **Generator Specification**

Service I	PRP(1)	ESP(2)
Power (kVA)	250	275
Power (kW)	200	220
Rated speed ( r.p.m)	1500	)
Standard voltage (V)	400/23	0 V
Rated at power factor(cos phi)	0.8	





AGG Power gensets are compliant with ISO 9001 and CE standard, which include the following directives:

- · 2006/42/EC Machinery safety.
- · 2006/95/EC Low voltage
- EN 60204-1: 2006+A1: 2009, EN ISO 12100: 2010, EN ISO 13849-1: 2008, EN 12601 : 2010

#### (1) PRP (Prime Power):

According to ISO8528-1, prime power is the maximum power available during a variable power sequence, which may be run for an unlimited number of hours per year, between stated maintenance intervals. The permissible average power output during at 24 hours period shall not exceed 80% of the prime power. 10% overload available for governing purposes only.

## (2) ESP (Standby Power):

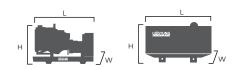
According to ISO 8528-1, It is defined as the maximum power available, under the agreed operating conditions, for which the generating set is capable of delivering for up to 500 hours of operation per year (of which no more than 300 hours for continuative use) with the maintenance intervals and procedures being carried out as prescribed by the manufacturers. No overload capability is available.

Powers	ES	P	PRI	Þ	Standby
Voltage (V)	KVA	KW	KVA	KW	Amps
415/240	275	220	250	200	382.6
400/230	275	220	250	200	396.9
380/220	275	220	250	200	417.8

Performan	ce Data	
	Model	C275D5N
Er	igine brand	Cummins
En	igine model	NT855GA
Spee	d control type	Electronic
	Phase	3
Cor	ntrol system	Digital
Starte	r motor voltage	24 V
F	requency	50 HZ
Engine speed (RPM)		1500
	100% standby power	58.4
Fuel	100% prime power	53.4
Consumption	75% prime power	41.3
(L/H)	50% prime power	29.4

### Standard reference Conditions

Note: Standard reference condition  $25^{\circ}C[77^{\circ}F]$  air inlet temp, 100m(328ft) A.S.L 30%relative humidity. Fuel consumption dat with diesel fuel with specific gravity of 0.85 and conforming to BS 2869: 1998, Class A2



Dimension and Weight		
Dimension	Open	Silent
Length (L)	2600mm	3970mm
Width (W)	1070mm	1170mm
Height (H)	1820mm	2222mm
Net Weight	2180 KG	2762 KG
Fuel Tank (L)	400	360



## ■ Engine Specification: NT855GA

Basic technical data	
No. of cylinders	6
Cylinder arrangement	In-line
Cycle	4 stroke
Induction system	Turbocharger
Compression ratio	15.0:1
Bore	140mm
Stroke	152mm
Displacement	14L
Firing order	1-5-3-6-2-4
Fan to flywheel engine	1270kg

Cooling system	
Coolant capacity-engine	20.8L
Maximum coolant friction	
head external to engine:	
-1500 rpm	41kPA
Maximum static head of coolant	
above engine crank centerline	14.0m
Standard Thermostat	
(Modulating) Range	82 - 94 ℃
Minimum Pressure Cap	48.2 kPa
Maximum Top Tank Temperature	
for Standby / Prime Power	104 / 100 ℃

Fuel system	
Injection system	Direct injection cummins PT
Minimum fuel return line size	13mm
Minimum fuel supply line size	16mm
Maximum fuel inlet temperatu	re 71 ℃
Fuel rail pressure	1148kPa
Maximum fuel pump supply	232 L

Air intake system	
Maximum intake air restriction	
with heavy duty air cleaner:	
-Dirty element	6.2kpa
-Clean element	3.7kpa

Lubrication system		
Engine oil pressure for engine		
protection devices:		
<ul><li>Idle speed(Minimum )</li></ul>	103kPa	
— Governed speed(Maximum )	241-345kPa	
Maximum oil temperature	121 ℃	
Maximum oil consumption	0.24 L/H	
Oil pan capacity-low/high	28.4/36.0L	

Electrical system	
Cranking motor (Heavy duty,	
positive engagement	24V
Battery charging system,	
negative ground	35 ampere
Maximum allowable resistance	
of cranking circuit	0.002 ohm
Minimum recommended battery	
capacity- cold soak	900 CCA

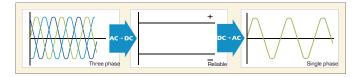
General installation	Prime power
Gross engine power output	231kw
Piston speed	7.62 m/s
Friction horsepower	22 kW
Engine water flow to engine	5 L/min
Oil flow	2.21/sec
Exhaust gas flow	650 l/sec
Exhaust gas temperature	459 ℃
Radiated heat to ambient	29 kW
Heat rejection to coolant	173 kW
Heat rejection to fuel	144 kW



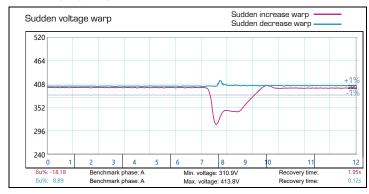


## **Alternator Specification**

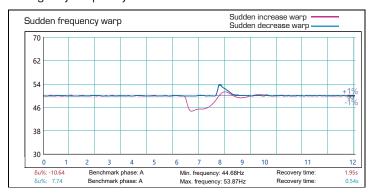
Alternator	
Number of phase	3
Power factor (Cos Phi)	0.8
Poles	4
Winding Connections (standard)	Star-serie
Terminals	12
Insulation type	H class
Winding Pitch	2/3
IP rating	IP23
Excitation system	Self-excited
Bearing	Single bearing
Coating Va	acuum impregnation
Voltage regulator	A.V.R
Couping	Flexible disc



### Emergency voltage curve



## Emergency frequency curve



## **O**ptions

Engine	Alternator	Generator Sets	Fuel System
<ul> <li>Water Jacket Pre-heater</li> <li>Fuel heater</li> </ul>	<ul> <li>Winding Temp measuring Instrument</li> <li>Alternator Pre-heater</li> <li>PMG</li> <li>Anti-damp and anti-corrosion treatment</li> <li>Anti-condensation heater</li> <li>Winding and bearing RTD</li> </ul>	<ul> <li>Tools with the machine</li> <li>Extended range fuel tank</li> <li>Bunded fuel tank</li> </ul>	<ul> <li>Low fuel level alarm</li> <li>Automatic fuel feeding system</li> <li>Fuel T-valves</li> </ul>
Canopy	Lub oil system	Cooling System	Control Panel
<ul><li>Rental type Canopy</li><li>Trailer</li></ul>	<ul><li>Oil Pre-heater</li><li>Oil temp sensor</li></ul>	Front heat protection	<ul> <li>Remote control panel</li> <li>ATS</li> <li>Synchronizing controller</li> <li>Adjustable earth leakage relay</li> </ul>





## Control Panel

## Configuration

- Emergency stop button
- · Protection MCB
- · Battery charger
- · Integrated aviation plug
- ATS connection
- · Digital control module

### Features

- 3 phase generator set monitoring
- Support of engines equipped with electronic control unit:
- Comprehensive diagnostic message
- Automatic or manual start/stop of the gensets
- Push buttons for simple control, lamp test
- Graphic back-lit LCD display
- Parameters adjustable via keyboard or PC
- Mains measurements ( 50HZ/60HZ)
- Generator measurements ( 50HZ/60HZ)
- Comprehensive shutdown or warning on fault condition
- 3 phase Generator protections
  - Over-/under voltage
  - -Over-/under frequency
  - -Current/voltage asymmetry
  - -Over current/overload
- 3 phase AMF function
  - Over-/under frequency
  - Over-/under voltage
  - Voltage asymmetry
- Configurable analog inputs
- Battery voltage, engine speed (pick-up) measurement
- Configurable programmable binary inputs and outputs
- Warm-up and cooling functions
- Generator C.B. and Mains C.B. control with feedback and return timer
- RS232 interface
- Modem communication support
- Hours counter
- Sealed to Ip65
- Event log

### Benefits

- · Less wiring and components
- Integrated solution
- · Less engineering and programming
- · User friendly set-up and button layout
- Module can be configured to suit individual applications
- PC software for simplified configuration
- · Wide range of communication capabilities

### Operation conditions

- Operation temp: -20 °C to + 70 °C
- Storage temp: -30 °C to + 80 °C
- Operating humidity: 95% w/o condensation
- Vibration: 5-25Hz, ±1.6mm
  - 5-100Hz, a=4q
- Shocks: a= 500m/s<sup>2</sup>

### **O**ptions

- Ethernet interface (Remote monitoring and control)
- GSM modem/wireless internet (Remote monitoring and control)
- RS232-RS485 Dual port interface
- Synchronizing control panel
- Distribution board with sockets kit and power busbar
- Battery trickle charge ammeter
- Earth leakage protection
- Earth fault protection
- Low fuel level alarm
- Low fuel level shutdown
- · High fuel level alarm
- Fuel transfer system control
- Low coolant level shutdown
- High lube oil temp shutdown
- Overload via alarm switch on breaker
- Engine coolant heater controls
- Control panel heater
- · Speed adjust switch
- Oil temp displayed on LCD screen
- · Additional 8 inputs and outputs



United Kingdom | Australia | China | Chile | Germany Hongkong | Indonesia | Malaysia | Russia | Singapore South Africa | Thailand | Vietnam

info@leistung-energie.com | www.leistung-energie.com

Unit 1804, South Bank Tower, 55 Upper Ground, London, United Kingdom SE1 9EY

All information in the document is substantially correct a the time of printing but may be subsequently altered by the company.

Distributed	h١
DISH IDULEU	υV