

• Model: DE125D5

Powered by DEUTZ





Generator Specification

Service	PRP (1)	ESP(2)
Power (kVA)	112.2	125
Power (kW)	90	100
Rated speed (r.p.m)	15	00
Standard voltage (V)	400/	230V
Rated at power factor(cos ph	i) O.	8



AGG Power gensets are compliant with ISO 9001 and CE standard, which include the following directives:

- 2006/42/EC Machinery safety.
- 2006/95/EC Low voltage
- EN 60204-1: 2006+A1: 2009, EN ISO 12100: 2010, EN ISO 13849-1: 2008, EN 12601 : 2010

(1) PRP (Prime Power):

According to ISO8528-1, prime power is the maximum power available during a variable power sequence, which may be run for an unlimited number of hours per year, between stated maintenance intervals. The permissible average power output during at 24 hours period shall not exceed 80% of the prime power. 10% overload available for governing purposes only.

(2) ESP (Standby Power):

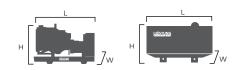
According to ISO 8528-1, It is defined as the maximum power available, under the agreed operating conditions, for which the generating set is capable of delivering for up to 500 hours of operation per year (of which no more than 300 hours for continuative use) with the maintenance intervals and procedures being carried out as prescribed by the manufacturers. No overload capability is available.

Powers	ES	Р	PRP		Standby
Voltage (V)	KVA	KW	KVA	ĸw	Amps
415/240	125	100	112.5	90	173.9
400/230	125	100	112.5	90	180.4
380/220	125	100	112.5	90	189.9

Performance Data			
Model		DE125D5	
Er	igine brand	Deutz	
Er	igine model	BF4M1013EC G2	
Spee	d control type	Mechanical	
Phase		3	
Control system		Digital	
Starter motor voltage		12/24V	
Frequency		50HZ	
Engin	e speed (RPM)	1500	
	100% standby power	-	
Fuel Consumption (L/H)	100% prime power	25.8	
	75% prime power	19.3	
	50% prime power	13.1	

Standard reference Conditions

Note: Standard reference condition 25°C[77°F] air inlet temp, 100m[328ft] A.S.L 30% relative humidity. Fuel consumption dat with diesel fuel with specific gravity of 0.85 and conforming to BS 2869: 1998, Class A2



Dimension and Weight			
Dimension	Open	Silent	
Length (L)	2220mm	3050mm	
Width (W)	1045mm	1100mm	
Height (H)	1670mm	1832mm	
Net Weight	-	1793KG	
Fuel Tank (L)	-	190L	

Engine Specification: BF4M1013EC G2

I

I

4	
In-line	
4 stroke	
Single injection pumps	
4.764 L	
108 mm	
130 mm	
19:1	
17.1 bar	
6.5 m/s	
CCW	
526kg	

Output	
Gross output (LTP)	102 KW
Fan reduction	5.9 KW
Net flywheel	96.1 KW
Electrical output	108kVA
Gross output (PRP)	97
Gross output (Continous power)	92

Lubrication system	
Oil specification	TR0199-99-3002/6
Oil consumption	
(as % of fuel consumption)	0.3
Oil capacity (sump)	11L
Min. oil pressure (warning)	2.7 bar
Min. oil pressure (shut down)	2 bar
Max. permissible oil temp(oil p	an) 130 ℃

Cooling system	
Delivery of coolant pump	10.2m³/h
Min. pressure before coolant pump	O.3bar
Coolant capacity(engine)	7.4L
Coolant capacity (incl. cooling unit)	19.7L
Air to boil	54 ℃
Fan power consumption	5.9 KW
Cooling air flow	6100m³/h
Air pressure loss, external	1.5 mbar
Heat balance	
Heat dissipation (engine radiator)	52.5KW
Heat dissipation (CAC)	13.1 KW
Heat dissipation (Convection)	10 KW

Inlet / Exhaust Data	
Max. intake depression(switch setting)	25 mbar
Combustion air volume	329.3m³/h
Max. exhaust back pressure	30 mbar
Max. exhaust gas temperature	560 °C
Exhaust gas flow (at above temp)	1102m³/h
Exhaust flange/pipe diameter	TBD

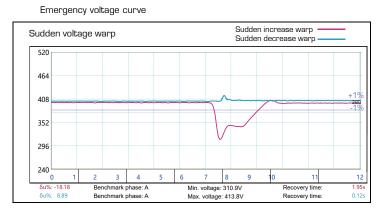
Electrical system	
Voltage	12V
Starter	ЗкW
Alternator output	55A



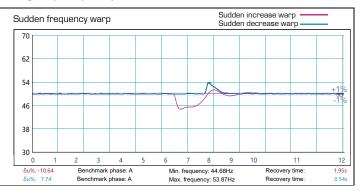
Alternator Specification

Alternator		
Number of phase	3	
Power factor (Cos Phi)	0.8	
Poles	4	
Winding Connections (standar	d) Star-serie	
Terminals	12	
Insulation type	H class	
Winding Pitch	2/3	
IP rating	IP23	
Excitation system	Self-excited	
Bearing	Single bearing	
Coating	Vacuum impregnation	
Voltage regulator	A.V.R	
Couping	Flexible disc	





Emergency frequency curve



Options

Engine	Alternator	Generator Sets	Fuel System
 Water Jacket Pre-heater Fuel heater 	 Winding Temp measuring Instrument Alternator Pre-heater PMG Anti-damp and anti-corrosion treatment Anti-condensation heater Winding and bearing RTD 	 Tools with the machine Extended range fuel tank Bunded fuel tank 	 Low fuel level alarm Automatic fuel feeding system Fuel T-valves
Canopy	Lub oil system	Cooling System	Control Panel
Rental type CanopyTrailer	Oil Pre-heaterOil temp sensor	 Front heat protection 	 Remote control panel ATS Synchronizing controller Adjustable earth leakage relay



Configuration

- Emergency stop button
- Protection MCB
- Battery charger
- Integrated aviation plug
- ATS connection
- Digital control module

Features

- 3 phase generator set monitoring
- Support of engines equipped with electronic control unit
- Comprehensive diagnostic message
- Automatic or manual start/stop of the gensets
- Push buttons for simple control, lamp test
- Graphic back-lit LCD display
- Parameters adjustable via keyboard or PC
- Mains measurements (50HZ/60HZ)
- Generator measurements (50HZ/60HZ)
- Comprehensive shutdown or warning on fault condition
- 3 phase Generator protections
 - Over-/under voltage
 - -Over-/under frequency
 - -Current/voltage asymmetry
- -Over current/overload
- 3 phase AMF function
- Over-/under frequency
- Over-/under voltage
- Voltage asymmetry
- Configurable analog inputs
- Battery voltage, engine speed (pick-up) measurement
- Configurable programmable binary inputs and outputs
- Warm-up and cooling functions
- Generator C.B. and Mains C.B. control with feedback and return timer
- RS232 interface
- Modem communication support
- Hours counter
- Sealed to Ip65
- Event log



United Kingdom | Australia | China | Chile | Germany Hongkong | Indonesia | Malaysia | Russia | Singapore South Africa | Thailand | Vietnam

info@leistung-energie.com | www.leistung-energie.com

Unit 1804, South Bank Tower, 55 Upper Ground, London, United Kingdom SE1 9EY

All information in the document is substantially correct a the time of printing but may be subsequently altered by the company.

Benefits

- Less wiring and components
- Integrated solution
- Less engineering and programming
- User friendly set-up and button layout
- Module can be configured to suit individual applications
- PC software for simplified configuration
- Wide range of communication capabilities

Operation conditions

- Operation temp: -20 °C to + 70 °C
- Storage temp: -30 ℃ to + 80 ℃
- Operating humidity: 95% w/o condensation
 - Vibration : 5-25Hz, ±1.6mm 5-100Hz, a=4g
- Shocks: a= 500m/s²

Options

- Ethernet interface (Remote monitoring and control)
- GSM modem/wireless internet (Remote monitoring and control)
- RS232-RS485 Dual port interface
- Synchronizing control panel
- Distribution board with sockets kit and power busbar
- Battery trickle charge ammeter
- Earth leakage protection
- Earth fault protection
- Low fuel level alarm
- Low fuel level shutdown
- High fuel level alarm
- Fuel transfer system control
- Low coolant level shutdown
- High lube oil temp shutdown
- Overload via alarm switch on breaker
 Engine coolant heater controls
- Control panel heater
- Speed adjust switch
- Oil temp displayed on LCD screen
- Additional 8 inputs and outputs

Distributed by	/	